


How is our Agency's decision making determined?





"Through the Operations and Maintenance activity, to effectively maintain and improve the State Highway System so that the system stays in its current or better condition each

Percentage of Interstate Highway System miles in fair or higher condition

Our target is 97%.

Our most recent actual was 96.0%.

Percentage of National Highway System miles in fair or higher condition

Our target is 95%.

Our most recent actual was 93.6%.

Percentage of Highways of Statewide Significance miles in fair or higher condition

Our target is 80%.

Our most recent actual was 94.1%.

Percentage of Regional Highway System miles in fair or higher condition

Our target is 80%.

Our most recent actual was 84.0%.

Funding levels just "sort of depends"

Misc funding sources

ARRA, ER, Surplus, Regular,...



	PR-I		PR-NI		MA	
SFY	million\$	miles	million\$	miles	million\$	miles
07-08	103	64	225	612	14	213
08-09	57	30	211	723	7	115
09-10	88	49	176	536	7	145
10-11	98	148	180	528	10	108

9 Districts

Funding distributed based on formula.

VM LM Pavement Condition



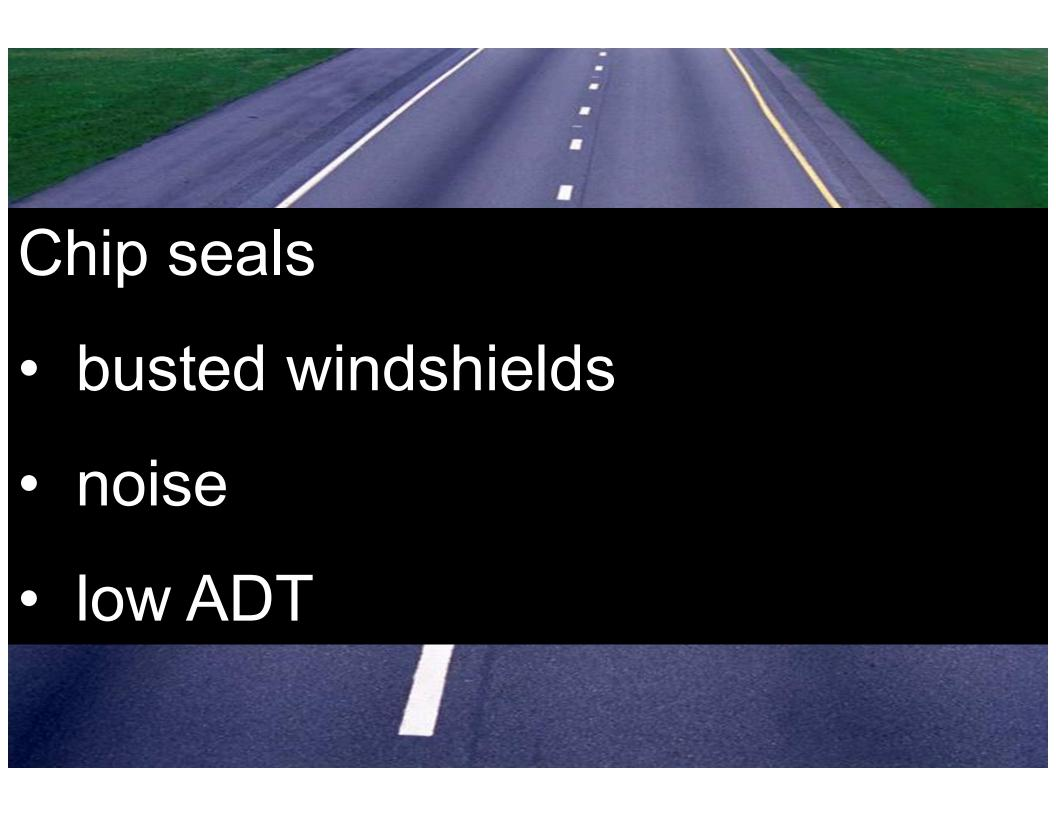


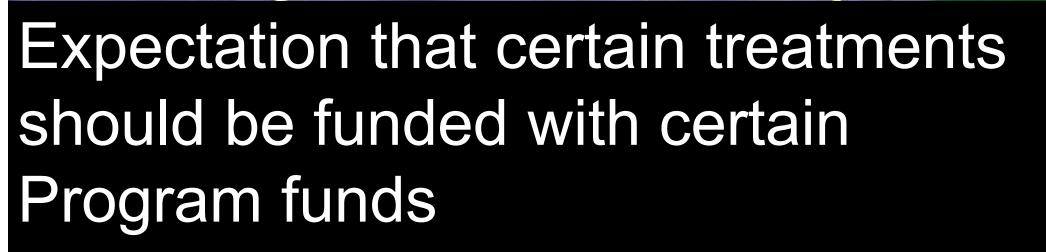
Opportunities and challenges for the Industry in making treatment decisions



Crack seals

- high water table
- stripping
- "looks like snakes on the road"





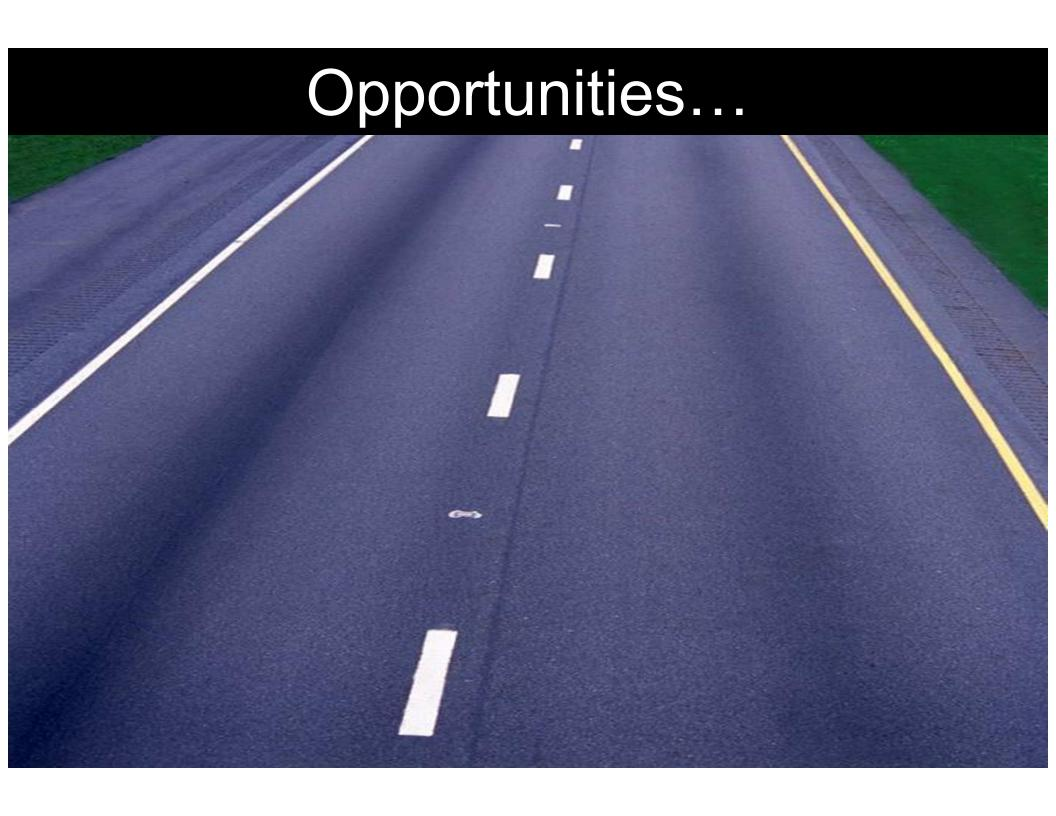
expected role of pres

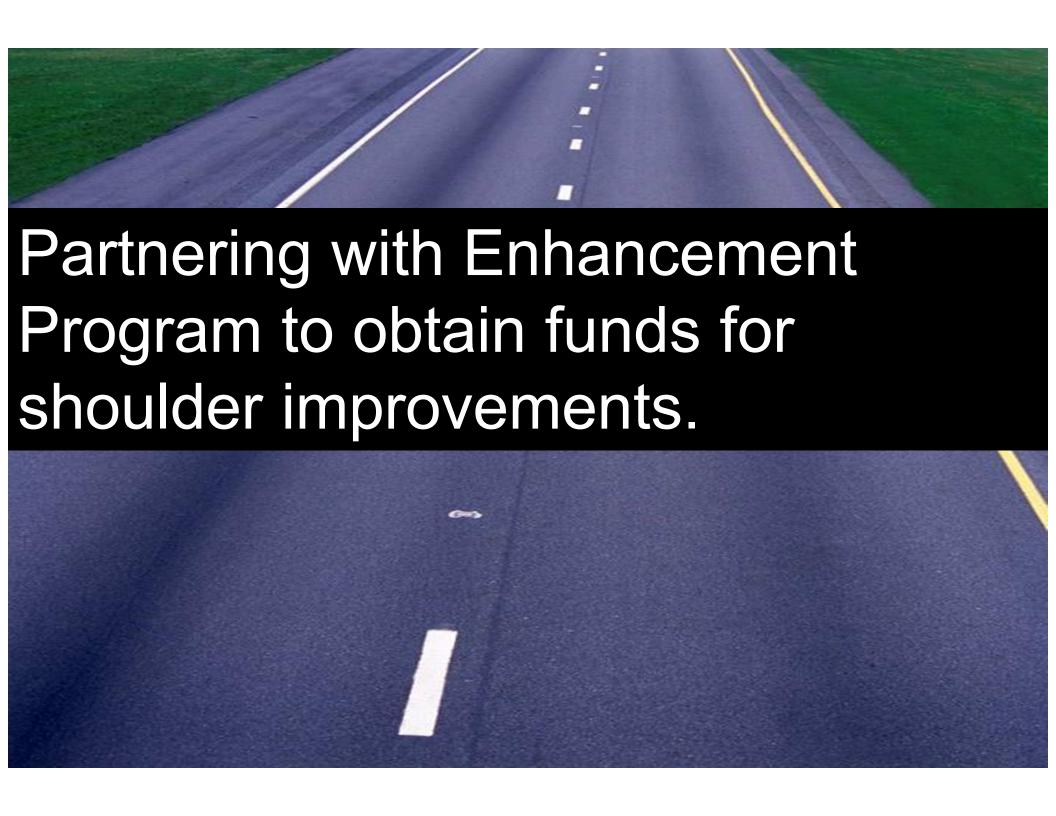
(preserve life of roadway or preserve mobility?)

(Ex: shot abrade w/ Safety funds)

Wanting to get more out of a treatment than should be expected.

Road condition too far gone to warrant preservation treatment.







Take the stance:

There's no better time than the present to do what needs to be done.

You think things are expensive now? Watch and see how much good roads will cost 5 years from now!

My contact info is:

mark.chenevert@la.gov

225-379-1591

Please feel free to contact me.